## **INJECTION RATE GAUGES**

The 5700, 7000 and 17000 series gauges are armored rate setting gauges with NPT or flanged connections at each end. These gauges provide a visual means for setting and monitoring the pump rate of a chemical metering pump. The gauges operate in low to medium pressure applications.

5700 RATE GAUGE WITH 1/2" CONNECTIONS



7000 RATE GAUGE
WITH 3/4" TEST VALVE
CONNECTION



17000 RATE GAUGE WITH 1" CONNECTIONS



### 5700, 7000 AND 17000 SERIES GAUGE SPECIFICATIONS

The armored design of the gauge offers maximum protection for the sight tube from mechanictal impact. Three sides of the gauge are protected with a metal frame, while the face of the gauge is protected with an impact resistant polycarbonate shield. This shield can be custom calibrated to read tank volume or any other desired calibration. A wide variety of wetted materials and seals are available to ensure compatibility with whatever fluid is being used. For mounting purposes, a mounting lug is welded to the back of the gauge.

The 5700 rate gauge has 1/2" MNPT x 3/8" FNPT threaded process connections. 1/2" to 2" flanged process connections are also available. The standard sight tube is 5/8" 0.D. glass. Other sight tube options are also available upon request.

The 7000 Injection Rate Gauge is of the same construction as the 5700 gauge but is provided with a spring-loaded test valve similar to the valve supplied on the 779 Drum Gauge. The test valve is used to isolate the chemical supply tank from the gauge to conduct a one minute calibration test for the chemical pump.

The 17000 rate gauge is fitted with 1" MNPT process connections (flanged process connections are also available). The standard sight tube is 1" 0.D. glass, which makes it ideal for viscous liquids.

# SPECIAL GAUGE APPLICATION - CHEMICAL INJECTION SYSTEMS

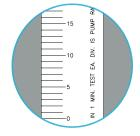
5700, 7000 and 17000 gauges are used to calibrate chemical injection systems. The injection rate of a chemical metering pump is checked by closing a valve between the gauge and the chemical storage tank and observing the change in fluid height in one minute. Using the rate scale on the front of the polycarbonate shield, count the number of marks the fluid level passed during the one minute test period. This will give you the actual chemical pump rate. If the rate is not the one desired, make an adjustment to the chemical pump feed rate, and conduct as many one minute tests as is necessary to set the chemical pump to the rate desired. If a higher pump rate is required, the test period can be shortened to 30 seconds or 15 seconds or lengthened to a 2 minute test.



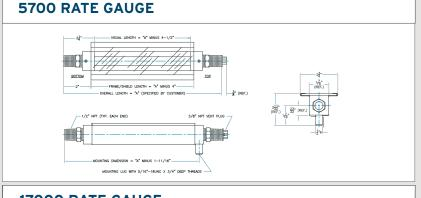
Silk screened rate/height shield calibrated in quarts per day (5700/7000), gallons per day (17000), milliliters per minute and height in inches



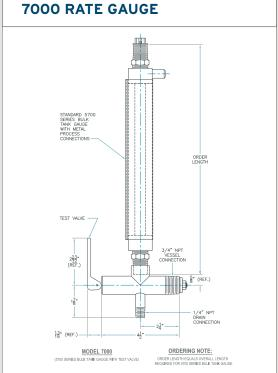
Silk screened metric rate/height shield calibrated in liters per day, milliliters per minute and height in centimeters



Custom engraved shield with scale(s) to meet your application requirements (tank volume, percent, etc.)



# 17000 RATE GAUGE



# **ORDERING SYSTEM**

5/00, /000 & 1/000 injection Rate Gauges					
REQUESTED BY:		COMPA	NY:		
ADDRESS:	CITY: _			STATE:	ZIP:
PHONE:	FAX:			EMAIL :	
					-
Gauge Style		II Length of	Materia	I of Construction*	Seal Material
5700=Gauge w/ 1/2" MNPT Connections 17000=Gauge w/ 1" MNPT Connections 7000=Gauge w/1/2" MNPT Connections & Test Valve with 3/4", & 1/4" MNPT Connections • Flange not available for 7000 gauge	FL50=1/2" Flange FL75=3/4" Flange FL1.0=1" Flange FL1.5=1 1/2" Flange	Gauge (Inches)		Plated Carbon Steel nless Steel Stainless Steel Wetted st w/Carbon Steel Frame C Wetted Parts w/Carbon nel Frame C Wetted Parts w/ inless Steel Frame Please Specify) anged models, select ns C, A, PC or PS only	V=Fluorocarbon A=Aflas B=Buna-N T=(5700/7000) PTFE (17000) FEP Encapsulated Silicone E=Ethylene Propylene
Shield Options**  L=Clear Polycarbonate  H=Height Scale  RH=Rate Height Scale  MH=Metric Height Scale  MRH=Metric Rate Height Scale  M=Expanded Metal	Sight Tube Options***  GS=5/8" O.D. Glass (5700/700 1" O.D. Glass (17000)  RL=5/8" O.D. Redline Glass (5' 1" O.D.Redline Glass (1700)	700)		Maximum Operating Temperature (°F)	Steam S=Steam Application NS=Non-Steam Application

- Example Order Number: 5700-52-A-T-RH-GS-ATM-110-NS \* PC & PS option not available on 7000 series injection rate gauge
- \*\* See page 8 or visit www.kenco-eng.com for shield descriptions

  \*\*\* Based on application data provided, Kenco will select the appropriate sight tube material, i.e. high pressure glass.